

Living with technology

Helping your family to stay in control



The workshop



- The technologies children, young people and their families are using
- Some of the challenges and issues they bring
- Some practical ideas and tools to help you to stay in control











What technologies are you and your family using?









Top 10 internet activities

| Activity | Top 10 internet a | activities carried out at least o | nce a week, by age: 2012 (%) |
|-----------------------|-------------------|-----------------------------------|------------------------------|
| | 5-7yrs | 8-11yrs | 12-15yrs |
| Schoolwork / homework | 38 | 67 | 82 |
| Online games | 47 | 51 | 47 |
| Surfing / browsing | 15 | 38 | 71 |
| Social networking | 3 | 19 | 75 |
| Videos | 9 | 25 | 56 |
| Music | 7 | 19 | 53 |
| Avatar websites | 33 | 36 | 15 |
| TV | 24 | 21 | 28 |
| Wikipedia website | 4 | 19 | 38 |
| Instant messaging | 1 | 11 | 45 |















Media in children's bedrooms

| Activity | % of child | Iren who have the | following media | in their bedro | om (2012) | | |
|-----------------|------------|-------------------|-----------------|----------------|-------------------------|-------|---------------------|
| | TV | Games console | DVD/Blu-ray | Digital TV | Internet (PC/Laptop) | Radio | Digital video (DVR) |
| 3-4 year olds | 33 | 15 | 17 | 8 | 1 | 3 | 4 |
| 5-7 year olds | 43 | 36 | 24 | 14 | 3 | 7 | 6 |
| 8-11 year olds | 58 | 60 | 31 | 21 | 14 | 19 | 8 |
| 12-15 year olds | 73 | 64 | 41 | 37 | 39 | 30 | 14 |















Use of tablet computers

| Activity | % of children who use a table | t computer | |
|-----------------|-------------------------------|------------|------|
| | 2010 | 2011 | 2012 |
| 5-7 year olds | 0 | 2 | 11 |
| 8-11 year olds | 2 | 6 | 13 |
| 12-15 year olds | 5 | 6 | 17 |















Smartphone ownership

| Activity | % of children who own a smartphone | |
|-----------------|------------------------------------|------|
| | 2011 | 2012 |
| 5-7 year olds | 5 | 4 |
| 8-11 year olds | 12 | 15 |
| 12-15 year olds | 41 | 62 |















Changing technologies



























Kids' technologies



























60 seconds of the Internet



* www.go-globe.com















In the last 25 seconds...

... there have been:

- 264 new blog posts
- 245 members added on Facebook
- 14,699 tweets sent on Twitter
- 293,981 videos watched on YouTube
- 72,613,488 emails sent globally
- 587,962 searches made on Google
- **4,832,576** SMS's sent worldwide

* Gary Hayes Social Media Counts















Changing use of the web

Web 1.0



WEB 2.0

Downloading



+ Uploading

Consuming



+ Creating and distributing

Corporate



+ Personal

Separate media



+ Converged media

Static



+ Truly interactive















Some things never change

Many things children do online are things they have always done...

















Some things never change

... like looking up rude words!
















Knowledge vs. wisdom

Knowledge

Many children pick up technology quicker!



Wisdom

Understanding how to behave in a virtual world.



















What are the main benefits of digital technologies for your family?















Parent Zone video



















What concerns you about your child's use of technology?









Key challenges / issues





Did you know...?



* Ofcom UK Children's Media Literacy Report, April 2011















You're not alone...

I'VE READ ABOUT SEXTING IN THE PAPER, BUT I'M SURE MY CHILD WOULD NEVER DO IT.

I HAD NO IDEA HE HAD MORE THAN 300 FRIENDS ON FACEBOOK!

SHE TOLD ME THAT SHE'S BEEN GETTING NASTY TEXT MESSAGES FROM SOME GIRLS AT SCHOOL.

HE'S ALWAYS ON THE COMPUTER. I'M WORRIED HE'S ON IT TOO LONG AND ALSO ABOUT WHAT HE MIGHT SEE. ALL MY DAUGHTER'S FRIENDS HAVE MOBILES... I DON'T THINK SHE'S OLD ENOUGH FOR ONE.















But remember!

YOU have the PARENTAL WISDOM

















So... what should you do now?

1. Get involved in your children's online activity at home and TALK

Check you know what applications they are using, especially chat rooms and games played with others online. Ask who their 'e-pals' are. Get them to teach you about how things work.

2. Support the school

Sign the Acceptable Use Policy and take an active interest in what your children are doing in ICT at school.

3. Encourage Internet use that builds on offline activities

It helps to keep the computer in a family room not tucked away in a child's bedroom. Help your children to use the Internet for homework and leisure interests.

4. Use some of the tools on the computer to help you









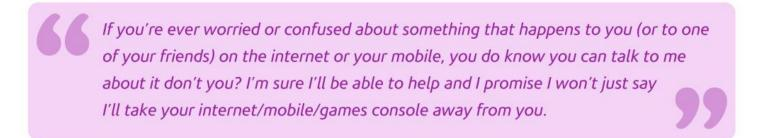








Conversation starters





When you play games, do you ever play against other people over the internet?

Do you go on the computer when you're at [insert name of friend]'s house? What kind of things do you do?

Can you spare 10 minutes to show me how to download a few apps onto my mobile please?

66 Have you ever Googled your or my name to see what comes up about you or me online?















Tools

- Passwords
- ✓ Google SafeSearch
- ✓ YouTube Safety Mode
- ✓ Parental controls on your Internet service
 (e.g. BT Family Protection)
- Parental controls and separate accounts on your computer
- ✓ Parental controls on your mobile phone
 (e.g. Vodafone Content Control)
- ✓ Parental controls on your games console
 (e.g. Nintendo DS and important control to turn off 3d for children under 7, Xbox and restriction of Xbox live)
- √ Facebook privacy controls

















1. Passwords

Why are passwords so important?







YAHOO!

Passwords: what you can do

- Change passwords for important accounts regularly (banking, iTunes, Amazon, etc.)
- Make sure you know who knows them
- Choose strong passwords (a good combination of uppercase and lowercase characters, numbers and symbols)



















2. GoogleSafeSearch



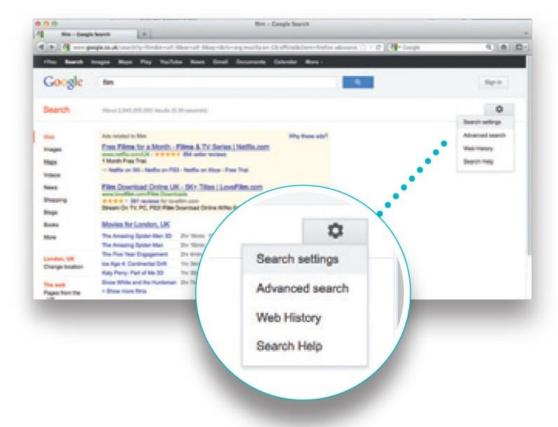




Google SafeSearch

SafeSearch helps you to keep adult content out of search results by screening websites that contain sexually-explicit content and removing them from the search

results.





















3. YouTube Safety Mode

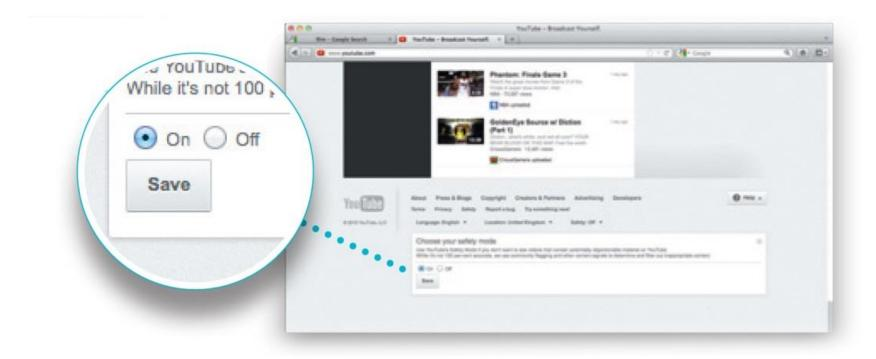




T··Mobile·



YouTube Safety Mode





















4. Internet provider parental control







Internet provider parental control

- You can set different age limits for your children so you can make sure they only see content appropriate to their age
- They enable you to set limits on how long your child stays online and when they go online
- You can allow or block specific programs, like Instant Messenger, or hardware like webcams















Internet provider parental control



Yours at no extra cost Software download details inside



BT Family Protection Get started here



















Getting started

- Download McAfee Family Protection at www.bt.com/familyprotection
- 2. Log in as administrator to create or change your settings
- 3. The Family Summary page will open from here you can set up and control your users and their settings

















What it does

Web blocking – by category or by address

| ▼ Dating ▼ Hate Sites ▼ Personal Info ▼ Distasteful ▼ Illegal ▼ Pornography ▼ Drugs □ Job Search ▼ Profanity ▼ E-Commerce □ Jokes ▼ School Cheating | ✓ Social Hetworking ☐ Sports ☐ Stocks ✓ Swimsuits |
|---|--|
| ✓ Dating ✓ Hate Sites ✓ Personal Info ✓ Distasteful ✓ Illegal ✓ Pornography ✓ Drugs ✓ Job Search ✓ Profanity ✓ E-Commerce ✓ Jokes ✓ School Cheating | ☐ Stocks |
| ✓ Distasteful ✓ Illegal ✓ Pornography ✓ Drugs ☐ Job Search ✓ Profamity ✓ E-Commerce ☐ Jokes ✓ School Cheating | 시 없었다. 하이 가게 살았다. |
| ✓ Drugs ☐ Job Search ✓ Profamity ✓ E-Commerce ☐ Jokes ✓ School Cheating | ☑ Swimmerite |
| ✓ Drugs ☐ Job Search ✓ Profamity ✓ E-Commerce ☐ Jokes ✓ School Cheating | is aministrica |
| | ▼ Tobacco |
| ☐ Entertainment | ▼ Violence |
| | ₩ Weapons |
| ▼ Free Mail | |
| | Save Categories |















What it does

- ✓ Allows you to set up safe searching
- ✓ Set filters for YouTube
- ✓ Block media players
- ✓ Set controls for American TV sites (UK coming soon)
- Monitor music downloading


















What it does

Allows you to:

- ✓ Block email addresses
- ✓ Block and/or monitor Instant Messenger
- ✓ Block online gaming and gaming websites











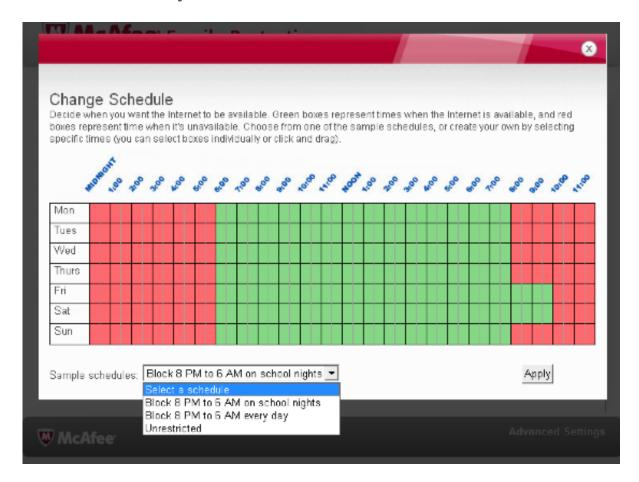






What it does

Allows you to set time limits for online use























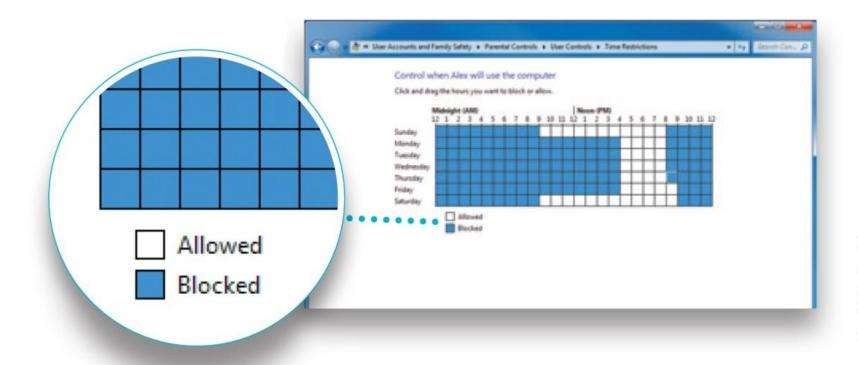
5. Parental Controls on your computer







Computer Parental Controls























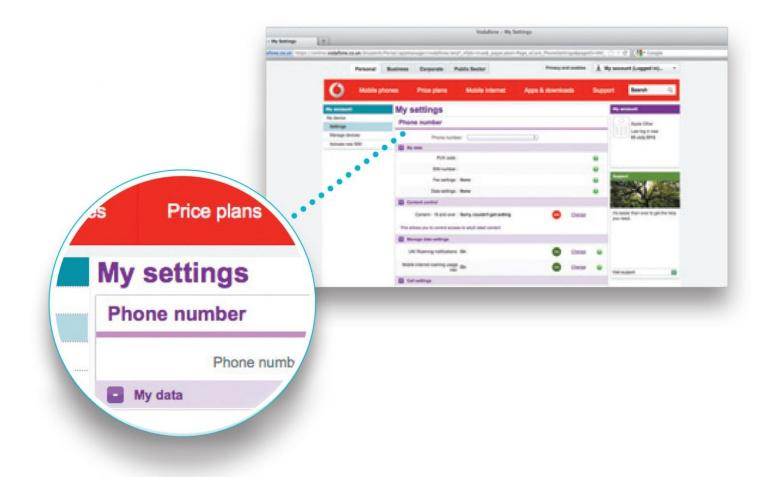
6. Parental Controls on your mobile







Mobile Parental Controls

















Mobile Parental Controls

Vodafone Guardian app

The Vodafone Guardian app helps to keep children safer when using a smartphone



Digital Parenting magazine

Expert View articles, 'How to' guides and Take Action checklists will help you feel more confident about getting involved





teachtoday ining with technolog















7. Parental Controls on your games console









Console Parental Controls



















8. Facebook privacy controls







Facebook privacy controls

















Sharing on Facebook

- ✓ Click on 'customise settings' in the 'Sharing on Facebook' section
- ✓ Choose who your child is happy seeing and commenting on things they share, post or are tagged in your child can choose 'Everyone', 'Friends of Friends' or 'Friends'

















Basic directory information

- Certain information is visible to everyone on Facebook and can't be customised
- Other basic settings can be changed
- ✓ Go to 'Account/Privacy Settings'
- Click on 'View Settings' in the 'Basic Directory Information'
- ✓ Decide who can see particular information















Applications and websites

- This section controls what information is shared with applications, games and websites
- ✓ Click edit settings to choose things like 'who can see your recent games and application activity'


















Block lists

- This lets your child block certain people from interacting with them, or seeing their information
- Click on 'Edit your lists' and you can enter in the name and email address of people your child wants to block














Summary – what can you do?

- ✓ Take 10 minutes to look at and set the parental controls on all the devices in your home
- ✓ Go through the Facebook privacy controls with your child and any other social networks
- ✓ Set SafeSearch

















Looking for more information?







Useful links

- Teachtoday: www.teachtoday.eu
- Vodafone Digital Parenting: vodafone.com/parents
- Mumsnet: www.mumsnet.com
- ParentPort: www.parentport.org.uk
- The Parent Zone: www.theparentzone.co.uk
- Child Exploitation & Online Protection Centre: www.ceop.police.uk
- Missing & Exploited Children: www.missingkids.com
- Childnet International: www.childnet.com
- CEOP: www.thinkuknow.co.uk/parents/parentsguide
- UK Safer Internet Centre: www.saferinternet.org.uk











